

Maji Aamdar Shri. Babasaheb Patil Sarudkar Shikshan Sanstha's

Shri Shiv- Shahu Mahavidyalaya, Sarud,

Tal. Shahuwadi, Dist. Kolhapur- 416 214. (Affiliated to Shivaji University, Kolhapur.)

Phone No. Office (02329) 244328

Principal Mobile – 9421048948

Email- srd56.cl@unishivaji.ac.in

Website - www.shrishivshahu.in

'B' Accredited by NAAC, Bangalore

President
Hon. Babasaheb Patil (Ex MLA)

Vice President Hon. Balasaheb Indulkar

Principal Dr. H. T. Dinde

2.7.1 - Student Satisfaction Survey (SSS) on overall institutional performance.

• Scanned Copy of Student Satisfaction Survey (SSS).



2.7.1 Student Satisfaction Survey



Questionnaire



STUDENT SATISFACTION SURVEY (SSS) 2022 - 2023

* Indicates required question

A. Name of the Student	विद्यार्थ्याचे नाव *
A	
B. Email address ई -मेल	आय डी
C. Enter your Mobile Nu	ımber मोबाईल नं
D. Class वर्ग *	
Mark only one oval.	
◯ B.A.I	
B.A.II	
B.A.III	
M.A.I	
M.A.II	
B.Com.I	
B.Com.II	
B.Com.III	
MCom.I	
M.Com.II	
B.Sc.I	
B.Sc.II	

B.Sc.III



5. E. Roll No. हजेरी नंबर

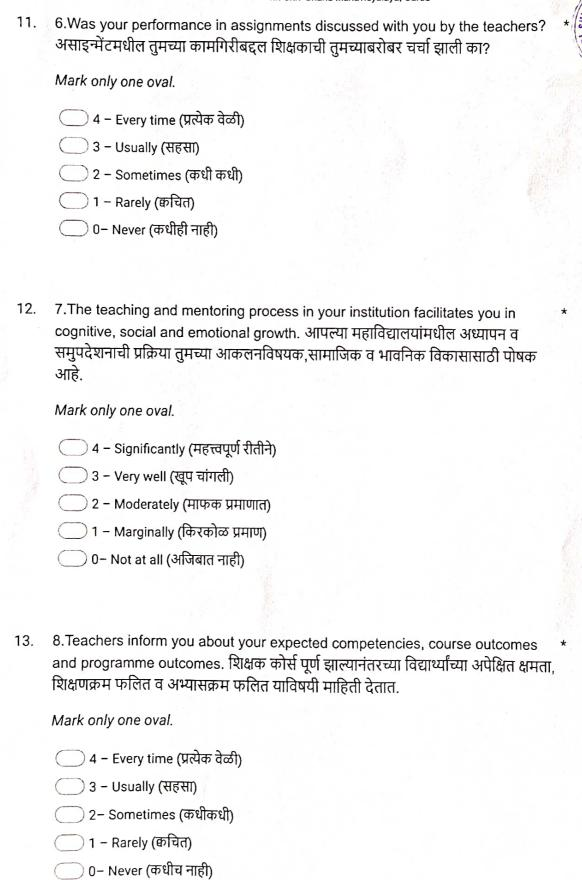
Shri Shiv-Shahu Mahavidyalaya: Sarud

STUDENT SATISFACTION SURVEY (SSS) 2022 - 2023

6.	1.How much syllabus was covered in the class? वर्गात किती	अभ्यास पूर्ण झाला? *
	Mark only one oval.	
	4 - 85 to 100%	
	3 - 70 to 84%	
	2 - 55 to 69%	
	1- 30 to 54%	
	○ 0 -Below 30%	
7.	2.How well did the teachers prepare for the classes? शिक्षक चांगली तयारी करतात?	अध्यापनासाठी किती 🔹
	Mark only one oval.	
	4 -Thoroughly (पूर्णपणे) 3 - Setisfactory ()	
	3 - Satisfactorily (समाधानकारकपणे)	
	2 - Poorly (असमाधानकारकपणे	
	1 - Indifferently (उदासीनपणे)	
	🔵 0 – Won't teach at all (अजिबात शिकवत नाहीत)	



8.	3.How effectively were the teachers able to communicate? शिक्षक किती चांगल्या प्रकारे संवाद साधू शकले?	*
	Mark only one oval.	
	🔲 4 – Always effective (नेहमी प्रभावी)	
6	🦳 3 – Sometimes effective (कधी कधी प्रभावी)	
	2 – Just satisfactorily (फक्त समाधानकारक)	
	1— Generally ineffective (साधारणपणे)	
	🔲 0- Very poor communication (खूप कमी संवाद)	
9.	4.The teacher's approach to teaching can best be described as शिक्षकांच्या अध्यापन करण्याच्या दृष्टिकोनातून उत्तम वर्णन केले जाऊ शकते.	*
	Mark only one oval.	
	4- Excellent (বক্ষ্)	
	3 – Very good (खूप चांगला)	
	2 - Good (चांगला)	1
	1 - Fair (योग्य)	
	0- Poor (निकृष्ट)	
10.	5.Fairness of the internal evaluation process by the teachers. शिक्षकांकडून अंतर्गत मूल्यांकन प्रक्रियेची निपक्षता.	*
	Mark only one oval.	
	4 - Always fair (नेहमी निपक्षता)	
	3 - Usually fair (सहसा निपक्षता)	
	2 - Sometimes unfair (कधी कधी अन्यायकारक)	
	1 – Usually unfair (सहसा अन्यायकारक)	
	्र 0− Unfair (अन्यायकारक)	



14. 9.The teachers illustrate the concepts through examples and applications. शिक्षक उदाहरणे आणि अनुप्रयोगाद्वारे संकल्पना स्पष्ट करतात.



	Mark only one oval.
	4 — Every time (प्रत्येक वेळी)
	3 - Usually (सहसा)
	2 - Sometimes (कधी कधी)
	1- Rarely (क्वचित)
	0 - Never (कधीच नाही)
15.	10.The teachers identify your strengths and encourage you with providing right *level of challenges. शिक्षक तुमचे सामर्थ्य ओळखतात आणि योग्य पातळीवर आव्हाने प्रदान करण्यास तुम्हाला प्रोत्साहित करतात.
	Mark only one oval.
	्र 4 – Fully (पूर्णपणे)
	3 – Reasonably (तर्कसंगतपणे)
	2 - Partially (अंशतः)
	1 - Slightly (किंचित)
	O- Unable to (असमर्थ)
1 <mark>6</mark> .	11.Teachers are able to identify your weaknesses and help you to overcome *them. शिक्षक तुमच्यातील कमकुवतपणा ओळखण्यात आणि ते दूर करण्यात आपली मदत करण्यास सक्षम आहेत.
	Mark only one oval.
	💮 4 – Every time (प्रत्येक वेळी)
	3 - Usually (सहसा)
	2 - Sometimes (कधी कधी)
	1 - Rarely (क्वचित)
	0 - Never (कधीच नाही)



17. 12.The institution makes effort to engage students in the monitoring, review and continuous quality improvement of the teaching learning process. महाविद्यालय विद्यार्थ्यांना अध्यापन व अध्ययन प्रक्रिया तपासणी किंवा मूल्यमापन करण्याची आढावा घेण्याची व सातत्यपूर्ण गुणवत्ता सुधारणेची संधी देते.

Mark only one oval.	
🔵 4 – Strongly agree (पूर्णपणे सहमत)	
3 - Agree (सहमत)	
2 - Neutral (तटस्थ)	
1 - Disagree (असहमत)	
🔵 0 – Strongly disagree (पूर्णपणे असहमत)	
13. Teachers encourage you to participate in extracurricular activities. शिक्षक	*
आपणास अभ्यासक्रमांच्या उपक्रमाव्यतिरिक्त इतर कार्याक्रमांमध्ये सहभागी होण्यास प्रोत्साहित करतात.	
Mark only one oval.	
— 4 – Strongly agree (पूर्णपणे सहमत)	
3 - Agree (सहमत)	
2 - Neutral (तटस्थ)	
1 - Disagree (असहमत)	STATE OF
🔲 0 – Strongly disagree (पूर्णपणे असहमत)	
14.What percentage of teachers use ICT tools such as LCD projector, Multimedia, etc. while teaching. शिक्षक शिकवत असताना एलसीडी प्रोजेक्टर, मल्टीमीडिया इ. आयसीटी साधने किती टक्के वापरतात.	*
Mark only one oval.	
4 - Above 90%	
3 - 70 - 89%	
2 - 50 - 69%	
1 - 30 - 49%	
0 - Below 29%	
	4 - Strongly agree (पूर्णपणे सहमत) 3 - Agree (सहमत) 2 - Neutral (तटस्थ) 1 - Disagree (असहमत) 0 - Strongly disagree (पूर्णपणे असहमत) 13. Teachers encourage you to participate in extracurricular activities. शिक्षक आपणास अभ्यासक्रमांच्या उपक्रमाव्यतिरिक्त इतर कार्याक्रमांमध्ये सहभागी होण्यास प्रोत्साहित करतात. Mark only one oval. 4 - Strongly agree (पूर्णपणे सहमत) 3 - Agree (सहमत) 2 - Neutral (तटस्थ) 1 - Disagree (असहमत) 0 - Strongly disagree (पूर्णपणे असहमत) 14.What percentage of teachers use ICT tools such as LCD projector, Multimedia, etc. while teaching. शिक्षक शिकवत असताना एलसीडी प्रोजेक्टर, मल्टीमीडिया इ. आयसीटी साधने किती टक्के वापरतात. Mark only one oval. 4 - Above 90% 3 - 70 - 89% 2 - 50 - 69% 1 - 30 - 49%



20. 15. The overall quality of teaching-learning process in your institute is very good. तुमच्या महाविद्यालयामधील अध्यापनाची-शिक्षण प्रक्रियेची एकूण गुणवत्ता खूप चांगली आहे.

	Mark only one oval.
	— 4 −Strongly agree (पूर्णपणे सहमत)
	3 - Agree (सहमत)
	2 - Neutral (तटस्थ)
	1 - Disagree (असहमत)
	🔵 0 – Strongly disagree (पूर्णपणे असहमत)
21.	16.How helpful is the college administrative staff to issues you face? * महाविद्यालयामधील प्रशासकीय सेवक आपणास आपल्या समस्या किंवा अडचणी सोडविण्यास मदत करतात?
	Mark only one oval.
	🔵 4.Extremely helpful (अत्यंत उपयुक्त)
	3.Helpful (उपयुक्त)
	2.Moderately helpful (माफक प्रमाणात)
	🗀 1.Slightly helpful (क्वचित उपयुक्त)
	🔃 0.Not at all helpful (अजिबात उपयुक्त नाही)
22.	17.Are there sufficient sanitary facilities in the college. महाविद्यालयामध्ये * स्वच्छतागृहाची पुरेशी सोय आहे का?
	Mark only one oval.
	<u>4.Yes (होय)</u>
	3.Yes but not satisfay (होय पण समाधानकारक नाही)
	2.Maybe (कदाचित)
	1.Don't know (माहित नाही)
	◯ 0.No (नाही)



23.	18.Are there separate rest room for boy and girls? महाविद्यालयामध्ये विद्यार्थी व विद्यार्थिनींसाठी स्वतंत्र विश्रामगृह आहे का?				
	Mark only one oval.				
	<u>3.Yes (होय)</u>				
	2.Maybe (कदाचित)				
	🔃 1.Don't know (माहित नाही)				
	◯ 0.No (नाही)				
24.	19.Are you satisfied with library facility महाविद्यालयामधील ग्रंथालयाच्या सुविधाबाबत * आपण समाधानी आहात का?				
	Mark only one oval.				
	4.Excellent (ত্তকৃষ্ট)				
	3.Very good (खूप छान)				
	2.Good (चांगले)				
	1.Moderate (माफक/मध्यम)				
	0.Poor (खराब/ वाईट)				
25.	20.Overall,how satisfied are you with this college? महाविद्यालयाबाबत एकंदर आपण * समाधानी आहात का?				
	Mark only one oval.				
	🔃 4.Very satisfied (खूप समाधानी)				
	3.Satisfied (समाधानी)				
	2.Neutral (तटस्थ)				
	1.Not - satisfied (असमाधानी)				
	O.Very dissatisfied (खूप असमाधानी)				



26.		suggestions to impro on. अध्ययन व अध्यापन		
	-7/1			
		A Later		
		Party St.		
			277	
THE PERSON NAMED IN COLUMN TWO IS NOT THE OWNER.				

This content is neither created nor endorsed by Google.

Google Forms



Result/ Analysis

Shri Shiv-Shahu Mahavidyalaya, Sarud 128 responses



HALL SARUB SARUB SARUB

A. Name of the Student विद्यार्थ्याचे नाव 128 responses

Prachi Madhukar Gholap

Samindar dadaso Talap

Jyoti uttam Shelake

Khot Monika Ganpati

Patil rajashri bhanudas

Diksha Shivaji naik

Pratiksha ananda potdar

Sankpal Amruta Babaso

Sakshi Raghunath shisal

Pranjal Pratap Patil

Rupali Hari Shelake

Tanuja Hashim Mujawar

Ravindra Nathuram Gurav

Jadhav Suraj Prakash

Sanket

Jyoti Jaysing more

Patil sayali Jaysing

Nisha Nilkanth Satpute

Ujjavala Bhagavan Khabale

PATIL ANURAJ SAMBHAJI

VISHAL BALKRISHNA SAWANT

1/17/24, 3:37 PM

B. Email address ई -मेल आय डी 117 responses

SARUD NAME OF ALL STREET OF AL

prachigholap1903@gmail.com Samindartalap@gmail.com monikakhot60@gmail.com Pratikshavpotdar@gmail.com shindeankita7844@gmail. Com sankpalamruta81@gmail.com sakshishisal@gmail.com pranjalpatil2072001@gmail.com rupalishindr92108@gmail.com tanujamujawar786@gmail.com guravravindra5997@gmail.com sj520237@gmail.com gholapsanket8824@gmail.com Jyotimore8012@gmail.com sayalipatil7582@gmail.com Nishasatpute78963@gmail.com ujwalakhabale2004@gmail.com anurajpatil3373@gmail.com vishalsawant@3931gmail.com patilharshada2712@gmail.com Jadhavpp007@gmail.com

0



rutujanangare68@gmail.com ruaplinikam1533@gmail.com amrutdindepatane@gmail.com geetakumbhar2004@gmail.com khamkarvaishnu@gmail.com mayurwani7575@gmail.com shravanipatil885@gmail.com rasikapowar1554@gmail.com thamakerekha@gmail.com rushikeshchougule366@gmail.com Omkarmore1001@gmaip.com vaishnavinangare55@gmail.com sushantgharale@gmail.com JyotiShelake@gemail.com sakshikadam416@gmail.com vivekakhot581@gmail.com rajpatil5889@gmail.com nalageajay47@gamil.com Jadhavabhilasha28@gmail.com ravinakarande5@gamil.com yogitathorat9304@gmail.com vaishnavirode4899@gmail.com rodeswati83@gmail.com

SARUS SARUS

karannaikawadi30@gmail.com

Bhoyemeena56@gamil.com

Vaishnavip8010@gmail.com

janupatil1198@gmail.com

rajshreepatil496@gmail.com

patilsanika109@gmail.com

pratikshakokate9293@Gmail.com

pshrutika48@gmil.com

talaparjun123@gmail.com

patilsanika884@gmail.com

12 more responses are hidden

C. Enter your Mobile Number मोबाईल नंबर

128 responses



1/17/24, 3:37 PM

SARUE E

9322725221				SARUD EX
7020116976				
9763165291		VJSKOO8143 RTGYEA		Serial Mumber Firmware Jorsian
9987126084		6749		Tolor Pages
9657024734		128		Blank Pages
9322399201		23534		Total Peyes
86988 63996				
7767987079				RTOVEA OPILOCOS
9049034583				
9766533448				
19 more responses are	e hidden			According to the property of the second seco
D. Class वर्ग				Сору
128 responses				
			6 B.A.I	
	9.4%		B.A.II B.A.III	
	18% 14.1%		M.A.IM.A.II	
	7.89		M.A.II B.Com.I	
			B.Com.II	
1 Year 1 4 1 14	21.1% \ 11.7%	7	B.Com.III	



1/17/24, 3:37 PM

E. Roll No. हजेरी नंबर

56 responses

SR20230378





73

1

86

2020027621

2020007304

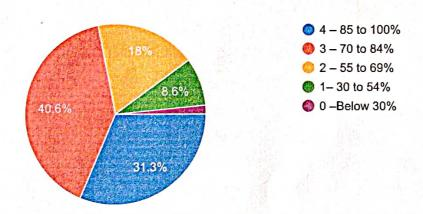
20

65

Shri Shiv-Shahu Mahavidyalaya, Sarud

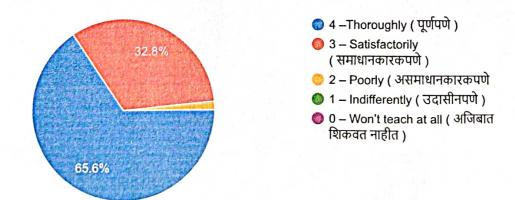
1.How much syllabus was covered in the class? वर्गात किती अभ्यास पूर्ण झाला? Сору

128 responses



2.How well did the teachers prepare for the classes? शिक्षक अध्यापनासाठी किती चांगली तयारी करतात?

[Сору

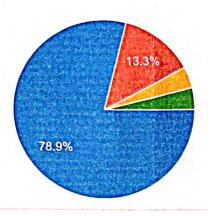




3. How effectively were the teachers able to communicate? शिक्षक किती चांगल्या प्रकारे संवाद साधू शकले?



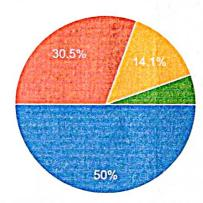
128 responses



- 4 Always effective (नेहमी प्रभावी)
- 3 Sometimes effective (কधी কधी प्रभावी)
- 2 Just satisfactorily (फक्त समाधानकारक)
- 1- Generally ineffective (साधारणपणे)
- ∅ 0- Very poor communication (खूप कमी संवाद)

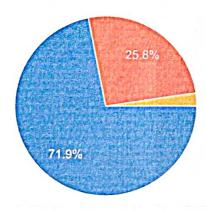


128 responses



- 4− Excellent (उक्षृष्ट)
- 3 Very good (खूप चांगला)
- 🌕 2 Good (चांगला)
- 4 1 Fair (योग्य)
- 🧶 0– Poor (निकृष्ट)

5.Fairness of the internal evaluation process by the teachers. शिक्षकांकडून 🔲 Сору अंतर्गत मूल्यांकन प्रक्रियेची निपक्षता.



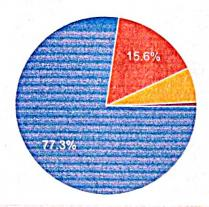
- 🔮 4 Always fair (नेहमी निपक्षता)
- 🌕 3 Usually fair (सहसा निपक्षता)
- 2 Sometimes unfair (कधी कधी अन्यायकारक)
- 1 Usually unfair (सहसा अन्यायकारक)
- 🐠 0– Unfair (अन्यायकारक)

6. Was your performance in assignments discussed with you by the teachers? असाइन्मेंटमधील तुमच्या कामगिरीबद्दल शिक्षकाची तुमच्याबरोबर चर्चा झाली का?

Copy



128 responses

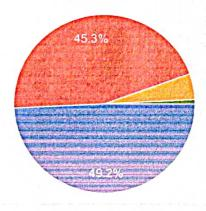


- 🌎 4 Every time (प्रत्येक वेळी)
- 🌑 3 Usually (सहसा)
- 🧶 2 Sometimes (कधी कधी)
- 🔮 1 Rarely (क्वचित)
- 🚳 0– Never (कधीही नाही)

7.The teaching and mentoring process in your institution facilitates you in cognitive, social and emotional growth. आपल्या महाविद्यालयांमधील अध्यापन व समुपदेशनाची प्रक्रिया तुमच्या आकलनविषयक,सामाजिक व भावनिक विकासासाठी पोषक आहे.

□ Сору

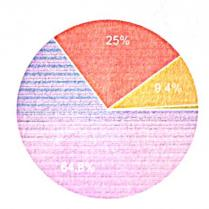
128 responses



- 4 Significantly (महत्त्वपूर्ण रीतीने)
- 3 Very well (खूप चांगली)
- 🧶 2 Moderately (माफक प्रमाणात)
- 🗐 1 Marginally (किरकोळ प्रमाण)
- 🌑 0– Not at all (अजिबात नाही)

8.Teachers inform you about your expected competencies, course outcomes and programme outcomes. शिक्षक कोर्स पूर्ण झाल्यानंतरच्या विद्यार्थ्यांच्या अपेक्षित क्षमता, शिक्षणक्रम फलित व अभ्यासक्रम फलित याविषयी माहिती देतात.

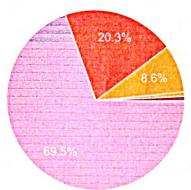
Copy



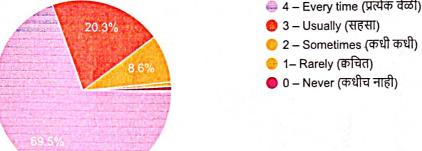
- 🏶 4 Every time (प्रत्येक वेळी)
- 🌑 3 Usually (सहसा)
- 🜕 2– Sometimes (कधीकधी)
- 🍪 1 Rarely (क्वचित)
- 🌑 0– Never (कधीच नाही)

9. The teachers illustrate the concepts through examples and applications. शिक्षक उदाहरणे आणि अनुप्रयोगाद्वारे संकल्पना स्पष्ट करतात. Copy

128 responses



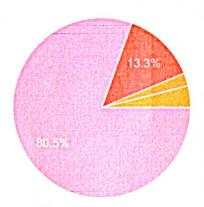
🥯 4 – Every time (प्रत्येक वेळी)



10. The teachers identify your strengths and encourage you with providing right level of challenges. शिक्षक तुमचे सामर्थ्य ओळखतात आणि योग्य पातळीवर आव्हाने प्रदान करण्यास तुम्हाला प्रोत्साहित करतात.

Copy

128 responses



4 – Fully (पूर्णपणे)

🔘 3 – Reasonably (तर्कसंगतपणे)

🌕 2 – Partially (अंशतः)

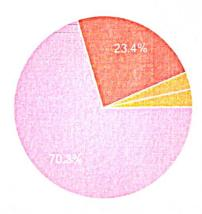
🥯 1 – Slightly (किंचित)

🌖 0– Unable to (असमर्थ)

11. Teachers are able to identify your weaknesses and help you to overcome them. शिक्षक तुमच्यातील कमकुवतपणा ओळखण्यात आणि ते दूर करण्यात आपली मदत करण्यास सक्षम आहेत.

I Copy

128 responses



4 – Every time (प्रत्येक वेळी)

🌑 3 – Usually (सहसा)

🧶 2 – Sometimes (कधी कधी)

🧐 1 – Rarely (कचित)

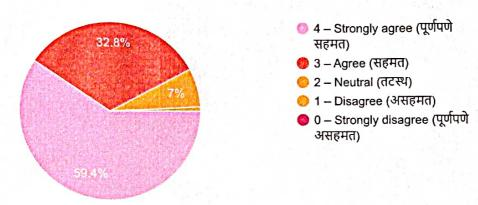
🔘 0 – Never (कधीच नाही)



12. The institution makes effort to engage students in the monitoring, review and continuous quality improvement of the teaching learning process. महाविद्यालय विद्यार्थ्यांना अध्यापन व अध्ययन प्रक्रिया तपासणी किंवा मूल्यमापन करण्याची आढावा घेण्याची व सातत्यपूर्ण गुणवत्ता सुधारणेची संधी देते.



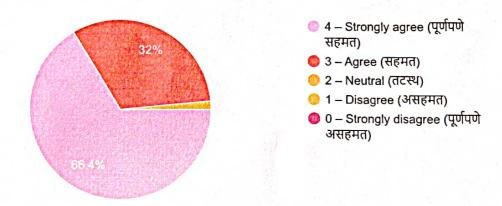
128 responses



13. Teachers encourage you to participate in extracurricular activities. शिक्षक आपणास अभ्यासक्रमांच्या उपक्रमाव्यतिरिक्त इतर कार्याक्रमांमध्ये सहभागी होण्यास प्रोत्साहित करतात.

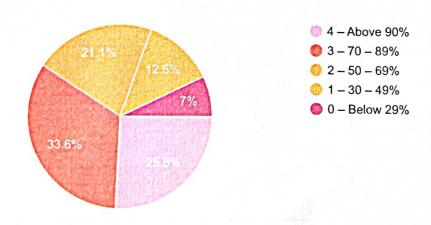
□ Сору

128 responses



14.What percentage of teachers use ICT tools such as LCD projector, Multimedia, etc. while teaching. शिक्षक शिकवत असताना एलसीडी प्रोजेक्टर, मल्टीमीडिया इ. आयसीटी साधने किती टक्के वापरतात.

🔲 Сору



Shri Shiv-Shahu Mahavidyalaya, Sarud

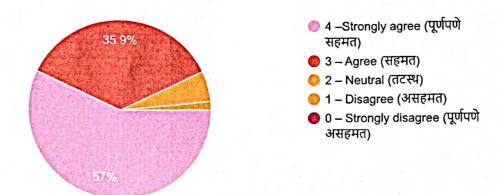
TELEPHONE TO 1000 1000 1000

15. The overall quality of teaching-learning process in your institute is very good. तुमच्या महाविद्यालयामधील अध्यापनाची-शिक्षण प्रक्रियेची एकूण गुणवत्ता खूप चांगली आहे.

□ Сору



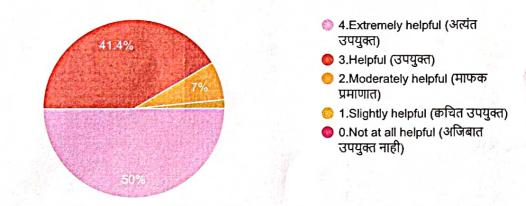
128 responses



16. How helpful is the college administrative staff to issues you face? महाविद्यालयामधील प्रशासकीय सेवक आपणास आपल्या समस्या किंवा अडचणी सोडविण्यास मदत करतात?

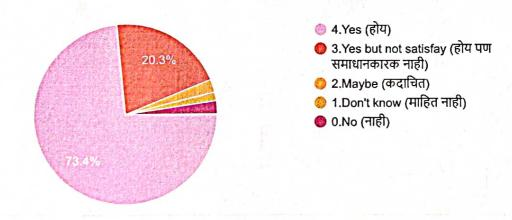
□ Сору

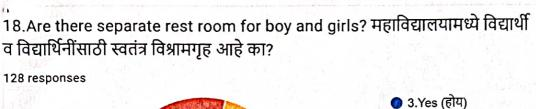
128 responses



17.Are there sufficient sanitary facilities in the college. महाविद्यालयामध्ये स्वच्छतागृहाची पुरेशी सोय आहे का?

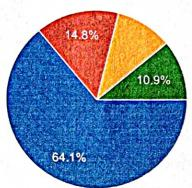
Copy





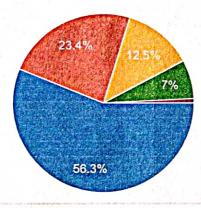






19.Are you satisfied with library facility महाविद्यालयामधील ग्रंथालयाच्या सुविधाबाबत आपण समाधानी आहात का? □ Сору

128 responses



🌑 4.Excellent (उक्षृष्ट)

🙆 2.Maybe (कदाचित)

🚳 0.No (नाही)

1.Don't know (माहित नाही)

🍪 3.Very good (खूप छान)

🧶 2.Good (चांगले)

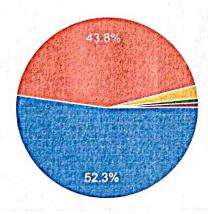
🕲 1.Moderate (माफक/मध्यम)

0.Poor (खराब/ वाईट)

20.Overall,how satisfied are you with this college? महाविद्यालयाबाबत एकंदर आपण समाधानी आहात का?

Copy

128 responses



4.Very satisfied (खूप समाधानी)

🧶 3.Satisfied (समाधानी)

🌕 2.Neutral (तटस्थ)

1.Not - satisfied (असमाधानी)

0.Very dissatisfied (खूप असमाधानी)





SHRI SHIV—SHAHU MAHAVIDYALAYA, SARUD Student Satisfaction Survey (SSS) 2022 - 2023



Sr.No.	Questions	No. of Responses	No. of Responses	No. of Responses	No. of Responses	No. of Responses
1	How much of the syllabus was covered in the class?	85 to 100%	70 to 84%	55 to 69%	30 to 54%	Below 30%
	Student's Response	40 (31.2%)	52 (40.6%)	23 (18%)	11 (8.6%)	2 (1.6%)
2	How well do the teachers prepare for the classes?	Thoroughly	Satisfactorily	Poorly	Indifferently	Won't teach a
	Student's Response	84 (65.6%)	42 (32.8%)	2 (1.6%)	1 (0.3%)	0 (0%)
3	How well were the teachers able to communicate?	Always effective	Sometimes effective	Just satisfactorily	Generally ineffective	Very poor communicatio
	Student's Response	101 (78.9%)	17 (13.3%)	5 (3.9%)	5 (3.9%)	0 (0%)
4	The teachers' approach to teaching can best be described as	Excellent	Very good	Good	Fair	Poor
	Student's Response	64 (64%)	39 (30.5%)	18 (14.1%)	7 (5.5%)	0 (0%)
5	Fairness of the internal evaluation process by the teachers.	Always fair	Usually fair	Sometimes unfair	Usually unfair	Unfair
	Student's Response	92 (71.9%)	33 (25.8%)	3 (2.3%)	0 (0%)	0 (0 %)
6	Was your performance in assignments discussed with you?	Every time	Usually	Sometimes	Rarely	Never
	Student's Response	99 (77.3%)	20 (15.6%)	8 (6.3%)	0 (0%)	1 (0.8%)
7	The teaching and mentoring process in your institution facilitates you in cognitive, social and emotional growth.	Significantly	Very well	Moderately	Marginally	Not at all
	Student's Response	63 (49.2%)	58 (45.3%)	6 (4.7%)	1 (0.8%)	0 (0%)
8	Teachers inform you about your expected competencies, course outcomes and programme outcomes.	Every time	Usually	Sometimes	Rarely	Never
	Student's Response	83 (64.8%)	32 (25%)	12 (9.4%)	1 (0.8%)	0 (0%)
9	The teachers illustrate the concepts through examples and applications.	Every time	Usually	Sometimes	Rarely	Never
	Student's Response	89 (69.5%)	26 (20.3%)	11 (8.6%)	1 (0.8%)	1 (0.8%)
10	The teachers identify your strengths and encourage you with providing right level of challenges.	Fully	Reasonably	Partially	Slightly	Unable to

37		103	17	3	5	0
250	Student's Response	(80.5%)	(13.3%)	(2.3%)	(3.9%)	(0%)
11	Teachers are able to identify your weaknesses and help you to overcome them.	Every time	Usually	Sometimes	Rarely	Never
1	Student's Response	90 (70.3%)	30 (23.4%)	4 (3.1%)	4 (3.1%)	0 (0%)
12	The institution makes effort to engage students in the monitoring, review and continuous quality improvement of the teaching learning process.	Strongly agree	Agree	Neutral	Disagree	Strongly disagree
1	Student's Response	76 (59.4%)	42 (32.8%)	9 (7%)	1 (0.8%)	0 (0%)
13	Teachers encourage you to participate in extracurricular activities.	Strongly agree	Agree	Neutral	Disagree	Strongly disagree
	Student's Response	85 (66.4%)	41 (32%)	0 (0%)	2 (1.6%)	0 (0%)
14	What percentage of teachers use ICT tools such as LCD projector, Multimedia, etc. while teaching.	Above 90%	70 – 89%	50 – 69%	30 – 49%	Below 29%
	Student's Response	33 (25.8%)	43 (33.6%)	27 (21.1%)	16 (12.5%)	9 (7%)
15	The overall quality of teaching-learning process in your institute is very good.	Strongly agree	Agree	Neutral	Disagree	Strongly disagree
	Student's Response	73 (57%)	46 (35.9%)	7 (5.5%)	2 (1.6%)	0 (0%)
16	How helpful is the college administrative staff to issues you face?	Extremely helpful	Helpful	Moderately helpful	Slightly helpful	Not at all helpful
	Student's Response	64 (50%)	53 (41.4%)	9 (7%)	2 (1.6%)	0 (0%)
17	Are there sufficient sanitary facilities in the college?	Yes	Yes but not satisfy	Maybe	Don't know	No
-	Student's Response	94 (74.5%)	26 (20.3%)	3 (2.3%)	2 (1.6%)	3 (2.3%)
18	Is there separate rest room for boy and girls?	Yes	Maybe	Don't know	No	
	Student's Response	82 (64.1%)	19 (14.8%)	13 (10.2%)	14 (10.9%)	
19	Are you satisfied with library facility	Excellent	Very good	Good	Moderate	Poor
	Student's Response	72 (56.3%)	30 (23.4%)	16 (12.5%)	9 (7%)	1 (0.8%)
20	Overall, how satisfied are you with this college?	Very satisfied	Satisfied	Neutral	Not - satisfied	Very dissatisfied
	51.46	67	56	3	1	1



Shri Shiv-Shanu Mahavidyalaya, Sarud Tal Shahuwudi, Dist. Kolhanur

Shri Shiv Shahu Mahavidyalaya, Sarud



Student Satisfaction Survey (SSS)

2022-2023

REPORT

The online student satisfaction survey conducted at Shri Shiv Shahu Mahavidyalaya, Sarud for the academic year 2022-2023 aimed to gauge the satisfaction ratio of students with regard to overall performance of the college in multiple areas. The questions pertaining to curriculum competition by teachers, their preparation for the classes, their ability to communicate with the students, teaching approach adopted by them, the evaluation process and post evaluation discussion with students, the social and emotional growth of students, their competencies with regard to POs and Cos, guidance from teachers in identifying and overcoming their weaknesses, encouragement given to students in activity participation, use of ICT, sanitary access, library facilities provided, and overall quality of teaching and learning process are the key areas which students are expected to respond to in the said survey.

As a result, 52.3% (67) learners expressed their 'complete satisfaction'. This shows a strong positive sentiment among major portion of the student body.

43.8% (56) students reported being 'satisfied' which reflects a positive outlook on the institutions overall performance. If this is combined with the very satisfied category, it indicates an overall positive satisfaction rate of 96.1%.

A small group of 3 students with 2.3% have taken a 'neutral' stand. However, this could also be taken as a need for further exploration into specific aspects that might not be meeting with the expectations of this group. Again, this group may be taken as a indicator of many other students who are not in the respondent group.

0.8% of only 1 student respondent is 'not satisfied' and equal percentage reported being 'very dissatisfied'. While these percentages are low, it is very crucial to address the concerns of these individual students to maintain a high overall satisfaction rate.

To sum up, though on one hand the high satisfaction rate is commendable suggesting a healthy learning experience, the minor dissatisfactions should not be overlooked. If these concerns are addressed properly, the small group of 'not satisfied' students can contribute to an even more favorable overall satisfaction rate. Nevertheless, this survey indicates a predominantly positive sentiment among the student community of the institution. However, it is essential for the institution to remain proactive in addressing the concerns of the so minor group of students and continuously strive for improvement in all aspects.

Principal

Shri Shiv-Shahu Mahavidyakoya, Sand.
Tal. Shahuvvadi, Dist. Kolhapur